



### **Art in Motion**

# **Daily Themes & Materials Needed per Session**

### Monday (August 9) – Jackson Pollock

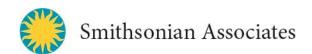
- Paper
- O Paint/Paint Brush

#### Tuesday (August 10) - Andy Goldsworthy

- Camera
  - Separate from the device you are on; you can borrow your parents phone or use a tablet, etc. If you don't have a camera accessible, you can draw the object.
- O Natural materials (sticks, rocks, leaves, ice cubes, etc.)
- O Notebook or paper (to write your observations on)
- Writing utensil (pencil, colored pencils, etc.)

## Wednesday (August 11) - Calder Lesson

- Wire
- O Hanger (wire preferred but any will do)
- String/yarn
- O Construction Paper (to cut shapes out of)
- Scissors
- O Hole punch
- O Markers, crayons, or colored pencils (something to color with)
- Glue Stick
  - Optional: foam shapes




### Thursday (August 12) - Yayoi Kusama

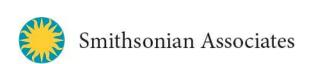
- O Poster board or cardboard
- Construction paper
- Scissors
- Paint, markers, or colored pencils
  - o Optional: a stencil to make circles

#### Friday (August 13) - Graham/Cave Lesson

Note: All materials for this lesson are optional children will design their own artwork or costume in the style of Martha Graham or Nick Cave

- Scrap pieces of fabric
- Construction paper / colored paper
- Scrap pieces of wrapping paper
- Markers, crayons, or colored pencils (something to color with)
- Pipe Cleaners
- Clay/playdough (to make a sculpture)
- Beads/sequins/ribbon/buttons/other small objects to create with









## **Crafty Creative Reusables**

Before tossing or recycling something, think about how it could become an art-making material! The items on this list will often be described as miscellaneous or 3D materials in projects and activities. Some of these items may require being made into smaller, more manageable pieces. Some items on this list are marked with a \* as they are items to consider purchasing specifically for craft use. If specific items are integral to your Adventure's activities, they will already be listed above.

Baby food jars

Beads\*

Bottles and bottle caps

Bubble wrap
Buttons\*

Cardboard

Options may include moving or shipping

boxes and cereal or food boxes.

CDs and/or CD cases

Chopsticks

Clothes and fabric pieces

Options may include fabric cut from old tshirts or jeans, socks, blankets, towels or

pillowcases.

Clean cotton balls\*

Corks

Small crayon pieces

Dried out markers

Egg cartons

Expired dry food

Options may include rice, beans or

popcorn kernels.

Felt\*

Feathers\*

Foam and packing materials

Grocery bags Paper or plastic.

Leaves

Newspaper

Old book pages

Paper plates

Party napkins

Pipe cleaners\*

Popsicle sticks\*

Pom poms\*

**Postcards** 

Puzzle pieces

Ribbon

Rubber bands

Scrap paper

Scrapbook paper\*

Screws, nuts and bolts

Sequins\*

Shoestrings

Soda can tabs

Stickers\*

**Straws** 

String\*

Styrofoam plates or containers

Tin cans

Tin foil

Tissue paper\*

Options may include colorful tissue paper

used in gift wrapping.

Toilet paper and paper towel rolls

Water bottles

Wax paper

Wrapping paper

Ziplock bags

Adapted from NMAAHC Kids' Creativity Kit Checklist

